Features

- · Configurations:
 - Can be configured as a combination of touchscreen, sliders/wheels and keys, with Adjacent Key Suppression[™] (AKS[™]) technology between groups
- QField[™] Touchscreen:
 - Two-touch capable with independent XY tracking for one or two concurrent touches in real time, with touch size reporting
 - Up to eight-inch diagonal screen size supported
 - 1024 x 1024 resolution
- Discrete Keys:
 - Up to 32 (subject to other configurations)
- QSlide[™]/QWheel[™]:
 - Configurable up to four independent sliders/wheels
- · Linearity:
 - Screen design dependent but typically better than ±1 percent
- Filtering:
 - Advanced digital filtering (user configurable)
- Response Times:
 - Sub 15 ms possible, depending on filter settings
- Technology:
 - Patented charge-transfer (transverse mode)
- Panel Thickness:
 - Glass up to 5 mm, screen size dependent
 - Plastic up to 3 mm, screen size dependent
- Channel Sensitivity:
 - Individually settable via simple commands over serial interface
- Interface:
 - I²C-compatible slave mode, 100 kHz or 400 kHz with 2.7V or greater Vdd
- Power:
 - 1.8V to 5.5V (2.7V to 5.5V in high speed mode)
- Packages:
 - 32-pin 5 x 5mm MLF RoHS compliant
- Signal Processing:
 - Self-calibration, auto drift compensation, noise filtering, Adjacent Key Suppression technology



QTwo™ 10-bit Touchscreen Controller

AT42QT5320

Summary

Note: This is a summary document. A complete document is available under NDA. For more information contact www.atmel.com/touchscreen.

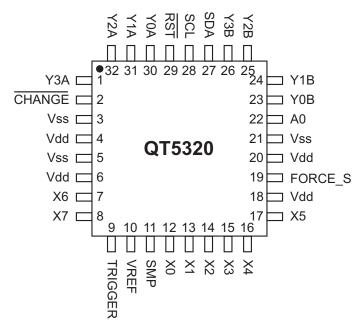






1. Pinout and Schematic

1.1 Pinout Configuration



1.2 Pin Descriptions

Table 1-1. Pin Listing

able 1-1.	Pin Listing			
Pin	Name	Туре	Comments	If Unused, Connect To
1	Y3A	I	Y line connection	Leave open
2	CHANGE	OD	State change notification	-
3	Vss	Р	Supply ground	-
4	Vdd	Р	Power	-
5	Vss	Р	Supply ground	-
6	Vdd	Р	Power	-
7	X6	0	X matrix drive line	Leave open
8	X7	0	X matrix drive line	Leave open
9	TRIGGER	ı	Trigger input (active low)	Vdd or Vss
10	Vref	I	Supply ground	-
11	SMP	0	Sample output.	-
12	X0	0	X matrix drive line	Leave open
13	X1	0	X matrix drive line	Leave open
14	X2	0	X matrix drive line	Leave open
15	Х3	0	X matrix drive line	Leave open
16	X4	0	X matrix drive line	Leave open
17	X5	0	X matrix drive line	Leave open

Table 1-1.Pin Listing

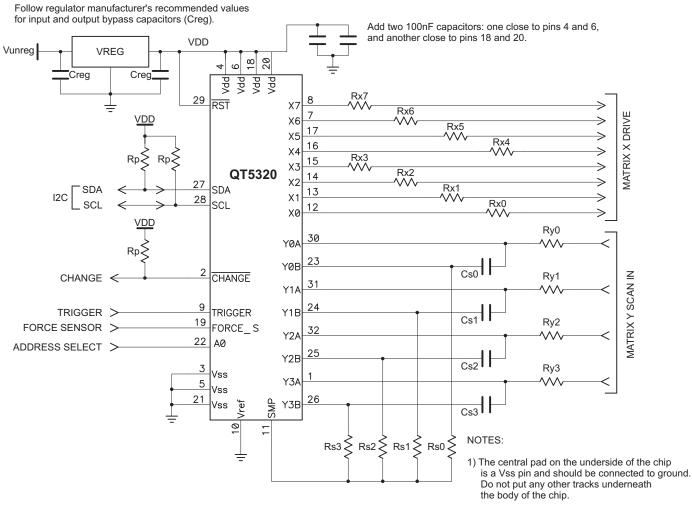
Pin	Name	Туре	Comments	If Unused, Connect To
18	Vdd	Р	Power	-
19	FORCE_S	I	Force sensor input	Vdd or Vss
20	Vdd	Р	Power	-
21	Vss	Р	Supply ground	-
22	A0	I	I2C-compatible address select	-
23	Y0B	I	Y line connection	Leave open
24	Y1B	I	Y line connection	Leave open
25	Y2B	I	Y line connection	Leave open
26	Y3B	I	Y line connection	Leave open
27	SDA	OD	Serial Interface Data	-
28	SCL	OD	Serial Interface Clock	-
29	RST	1	Reset low; has internal 30k - 60k pull-up Leave open o	
30	Y0A	I	Y line connection Leave open	
31	Y1A	I	Y line connection	Leave open
32	Y2A	I	Y line connection	Leave open





1.3 Schematic

Figure 1-1. Typical Circuit



- 2) It is important to place all Cs, Rs, Rx and Ry components physically near to the chip.
- 3) Leave YnA, YnB unconnected if not used.

Suggested regulator manufacturers:

- Torex (XC6215 series)
- Seiko (S817 series)
- BCDSemi (AP2121 series)

2. Overview of the QT5320

2.1 Introduction

The QT5320 is a versatile capacitive touchscreen controller, able to support a diagonal touchscreen of up to 8 inches. The IC supports Two Touch[™] operation, part of the QTwo[™] family of devices from Atmel[®].

The QT5320 uses Atmel's patented QMatrix[™] capacitive sensing technique, which offers excellent moisture tolerance, fast acquisition and outstanding ground load immunity.

A unique feature of the QT5320 is that it allows a choice to be made as to how many of the capacitive measurement channels form part of a touchscreen, and which ones form discrete keys or sliders.

This controller offers unrivalled flexibility to create touchscreens, sliders and keys. The device can report two touches on a touchscreen making it suitable for next generation touch interfaces. Concurrent use of a touchscreen plus keys or sliders is also possible.

By treating all capacitive channels equally during measurement, and then applying additional signal processing, the device allows the channels to be used as part of a touchscreen, or part of one or more sliders, or as discrete touch keys.

Touchscreens can be created that are of arbitrary channel length and width. Channels not used in the touchscreen can either be turned into sliders or keys. There are some constraints on the starting channels for touchscreens and sliders, but these have no practical impact for most applications.

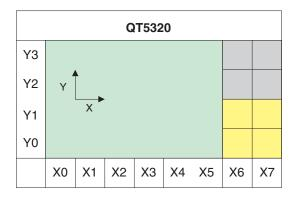
The controller also has the ability to save a Y line when configuring a touchscreen, reusing it in the touchscreen pattern at the two edges. This saved Y line can then be used to create extra objects like a slider or multiple keys, while allowing the touchscreen to be sized as though it was "one Y line larger". In this "wrapped Y line" mode Two Touch processing cannot be used.

See Figure 2-1 for configuration examples.





Figure 2-1. Example Touchscreen Configurations



	QT5320							
Y3								
Y2	Y							
Y1		Х						
Y0								
	X0	X1	X2	ХЗ	X4	X5	X6	X7

Object Color Code		
	= disabled	
	= key	
	= slider	
	= touchscreen	

3. Revision History

Revision No.	History
Revision AS – October 2008	•Initial release for chip revision 5.0





Headquarters

Atmel Corporation

2325 Orchard Parkway San Jose, CA 95131 USA

Tel: 1(408) 441-0311 Fax: 1(408) 487-2600

International

Atmel Asia

Unit 01-05 & 16, 19/F BEA Tower, Millennium City 5 418 Kwun Tong Road Kwun Tong Kowloon Hong Kong

Tel: (852) 2245-6100 Fax: (852) 2722-1369

Touch Technology Division

1 Mitchell Point Ensign Way Hamble Southampton Hampshire SO31 4RF United Kingdom Tel: (44) 23-8056-5600 Fax: (44) 23-8045-3939 Atmel Europe

France

Le Krebs 8, Rue Jean-Pierre Timbaud BP 309 78054 Saint-Quentin-en-Yvelines Cedex

Tel: (33) 1-30-60-70-00 Fax: (33) 1-30-60-71-11

Atmel Japan

9F, Tonetsu Shinkawa Bldg. 1-24-8 Shinkawa Chuo-ku, Tokyo 104-0033

Tel: (81) 3-3523-3551 Fax: (81) 3-3523-7581

Product Contact

Web Site

www.atmel.com

Technical Support touch@atmel.com

Sales Contact www.atmel.com/contacts

Literature Requests www.atmel.com/literature

Disclaimer: The information in this document is provided in connection with Atmel products. No license, express or implied, by estoppel or otherwise, to any intellectual property right is granted by this document or in connection with the sale of Atmel products. EXCEPT AS SET FORTH IN ATMEL'S TERMS AND CONDITIONS OF SALE LOCATED ON ATMEL'S WEB SITE, ATMEL ASSUMES NO LIABILITY WHATSOEVER AND DISCLAIMS ANY EXPRESS, IMPLIED OR STATUTORY WARRANTY RELATING TO ITS PRODUCTS INCLUDING, BUT NOT LIMITED TO, THE IMPLIED WARRANTY OF MERCHANTABILITY, FITNESS FOR A PARTICULAR PURPOSE, OR NON-INFRINGEMENT. IN NO EVENT SHALL ATMEL BE LIABLE FOR ANY DIRECT, INDIRECT, CONSEQUENTIAL, PUNITIVE, SPECIAL OR INCIDENTAL DAMAGES (INCLUDING, WITHOUT LIMITATION, DAMAGES FOR LOSS OF PROFITS, BUSINESS INTERRUPTION, OR LOSS OF INFORMATION) ARISING OUT OF THE USE OR INABILITY TO USE THIS DOCUMENT, EVEN IF ATMEL HAS BEEN ADVISED OF THE POSSIBILITY OF SUCH DAMAGES. Atmel makes no representations or warranties with respect to the accuracy or completeness of the contents of this document and reserves the right to make changes to specifications and product descriptions at any time without notice. Atmel does not make any commitment to update the information contained herein. Unless specifically provided otherwise, Atmel products are not suitable for, and shall not be used in, automotive applications. Atmel's products are not intended, authorized, or warranted for use as components in applications intended to support or sustain life.

© 2008 Atmel Corporation. All rights reserved. Atmel[®], Atmel logo and combinations thereof, and others are registered trademarks, Adjacent Key Suppression[™], AKS[™], QField[™], QMatrix[™], QTouch[™], QSlide[™], QWheel[™], Two Touch[™], QTwo[™] and others are trademarks of Atmel Corporation or its subsidiaries. Other terms and product names may be registered trademarks or trademarks of others.